

The second

860,000 SF INDUSTRIAL CAMPUS www.princetechcenter.com

PRINCE TECH CENTER 701S WAVERLY HOLLAND, MICHIGAN








PROPERTY OVERVIEW



- 14,000-amp, 3-phase power with KVA redundant power supply and UPS systems
- On-site fiber MU feed, 'LightSpan'
- Monitoring wet sprinkler system
- Card key security system

- On-site cafeteria
- 1,900 paved parking spaces
- 6 points of ingress and egress
- On-site management
- Campus setting



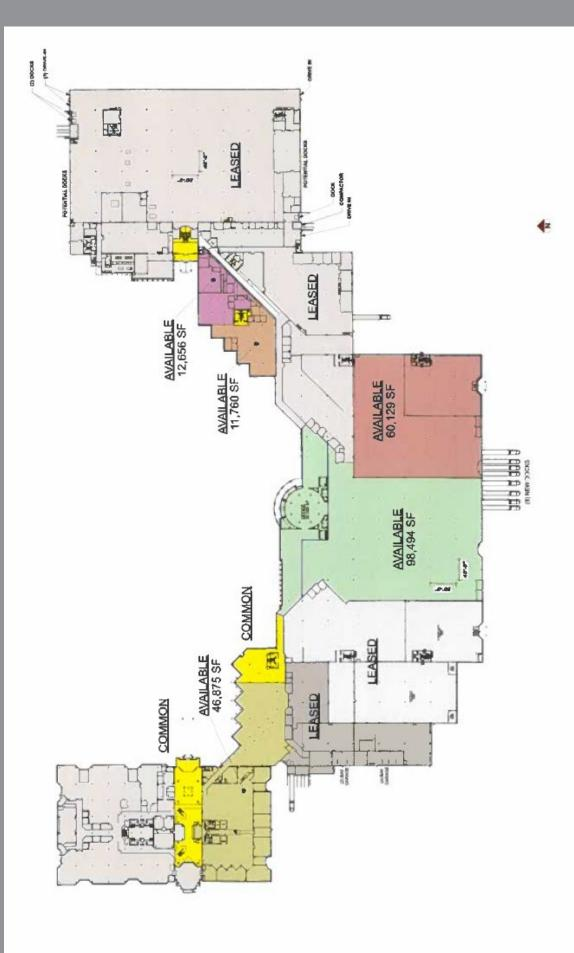


AVAILABILITY

Suite	Class	SF	Rate
	Design Lab Space	30,405	\$7.50
2 (Upper Level)	Design Lab Space	18,759	\$7.50
Contiguous Design Lab		49,164	\$7.50
	Corporate Center Office	25,000	\$7.25
-	Corporate Center Office	40,000	\$7.00
	Corporate Center Office	75,000	\$6.80
	Corporate Center Office	100,000	\$6.75
Contiguous Corporate Office		165,633	\$6.50


FLOOR PLAN

PRINCE

















- Mix of offices, design labs, and industrial space
- 14'-24' ceilings
- Parking ratio of 2.5/1,000 SF

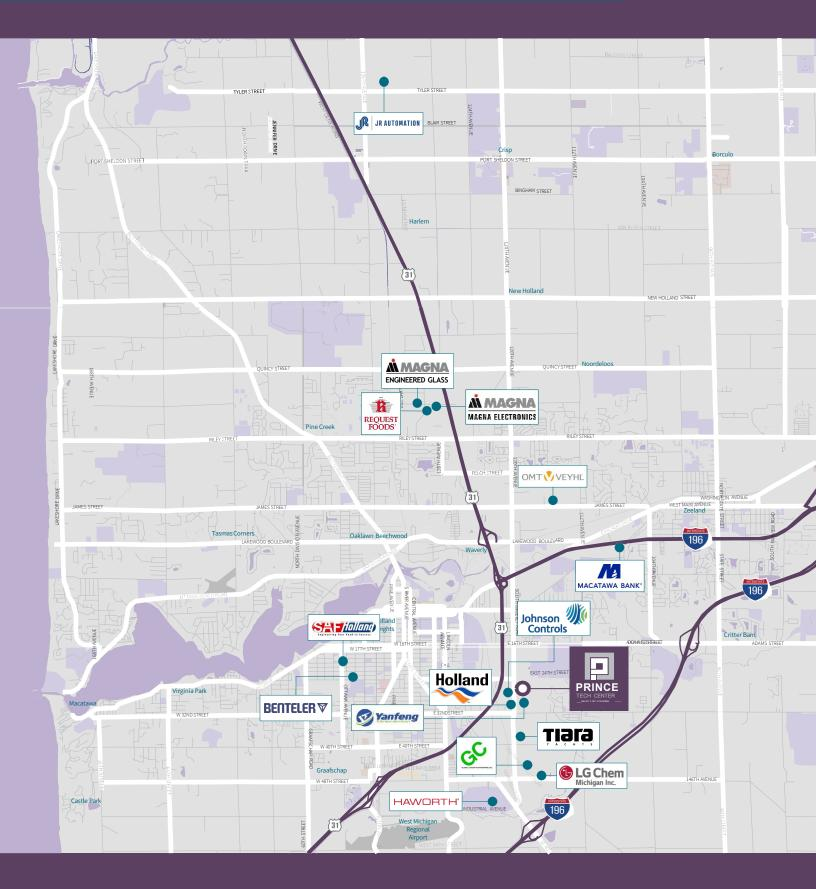
- Industrial space crane serviced and 100%temperature & humidity controlled
- 400 seat capacity conference/ training center





NUMEROUS RETAIL AMENITIES WITHIN MINUTES OF PRINCE TECH CENTER







"DESIGNED TODAY, READY FOR TOMORROW"

For more information, contact:

Bob Horn, SIOR +1616649 3533 Bob.Horn@am.jll.com **Jeff Karger** +1616836 6493 Jeff.Karger@am.jll.com



©2022 Jones Lang LaSalle IP, Inc. All rights reserved. The information contained in this document is proprietary to JLL and shall be used solely for the purposes of evaluating this proposal. All such documentation and information remains the property of JLL and shall be kept confidential. Reproduction of any part of this document is authorized only to the extent necessary for its evaluation. It is not to be shown to any third party without the prior written authorization of JLL. All information contained herein is from sources deemed reliable; however, no representation or warranty is made as to the accuracy thereof.